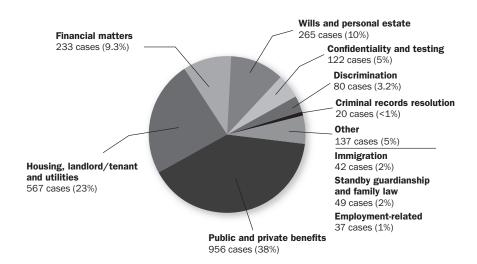
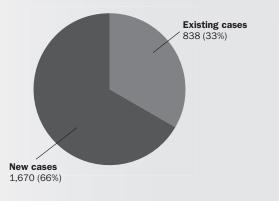
## **TYPES OF SERVICES REQUESTED**

## Legal Services in 2012

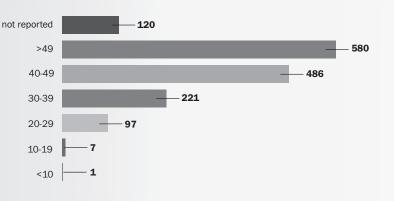
We helped 1,512 people with 2,508 legal issues. Many clients seek assistance with multiple issues. Most requests for help came from people with HIV/AIDS, although we also took calls from case managers, other AIDS-service professionals, lawyers, students and others.



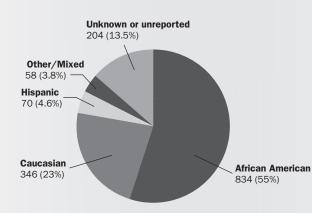
**OUR ANNUAL WORKLOAD** 



CLIENTS BY AGE



## **RACE AND ETHNICITY**



## **CLIENTS BY GENDER**

